

CRIS Research Programmes 2025. Guideline for applicants

CRIS Research Programmes include:

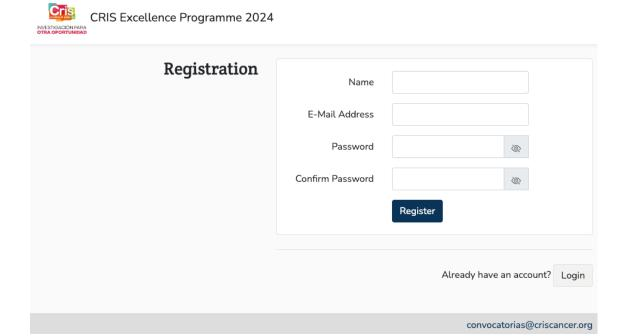
- CRIS Excellence Programme
- CRIS Emerging Leader Programme
- CRIS Traslational Physician Programme

Applicants must follow the steps indicated in this guideline for submitting their candidacy.

REGISTRATION

1. Go to:

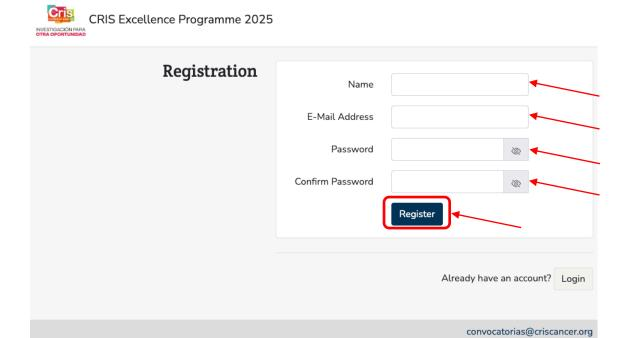
- https://excellence2025.criscancer.org/register to register in the CRIS Excellence
 Programme Platform
- https://emergingleader2025.criscancer.org/register to register in the CRIS
 Emerging Leader Programme Platform
- https://translationalphysician2025.criscancer.org/register to register in the CRIS
 Traslational Physician Programme Platform



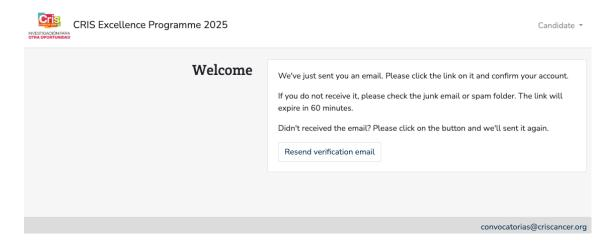


2. Fill in the gaps and click on the Register button.

Note: the Password must contain at least one lowercase letter, one uppercase letter, one digit and one special character (@\$!%*#?&.;).



You will go to a new screen:





3. Check your e-mail inbox.

You should receive an email from CRIS Cancer Call for Applicants with the subject Verify Email Address.



🗀 Entrada...

CRIS Excellence Programme 2025

Hello!

Please click on the button below to verify your email address.

Verify Email Address

If you did not create an account, no further action is required.

This verification email link will expire in 60 minutes.

Regards,

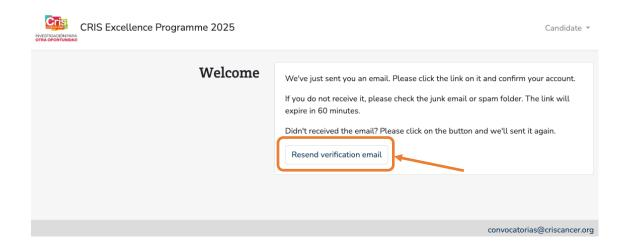
CRIS Excellence Programme 2025

If you're having trouble clicking the "Verify Email Address" button, copy and paste the URL below into your web browser: https://excellence2025.criscance r.org/phase/0_01/1/964dd95b8977b6223448b1fdf87cff13842ac424?expires= 1740505440&signature=4dd8e0132c59d89c6a284df034db846952f5993c3 571fcb651f6e3fdd939d9bf

© 2025 CRIS Excellence Programme 2025. All rights reserved.



* In case you have not received the email, please check the spam folder or go to the previous page and click on *Resend verification email* button.

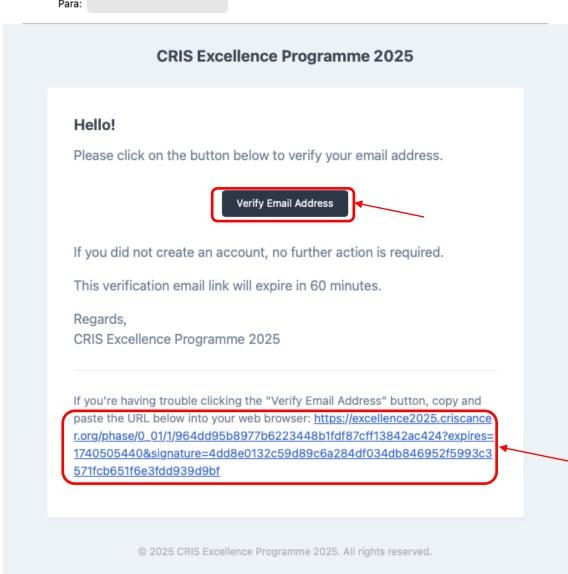


In case you continue not receiving the verification email, please email convocatorias@criscancer.org.



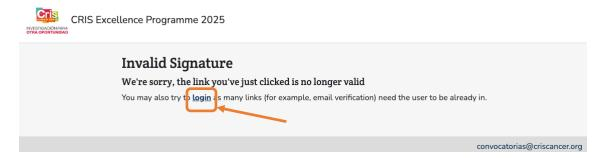
4. Press the Verify Email Address button or the link at the bottom of the email.



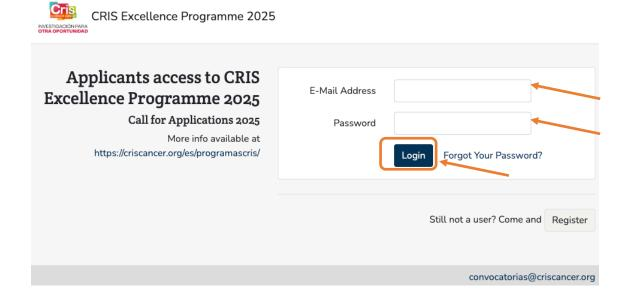




* In case you have *logout* from the platform, or you have delayed the verification of the email address for more than 60 minutes, when you press the *Verify Email Address* button or the link at the bottom of the email, you will go to a new screen. You must press *login* to be able to continue with the registration process.

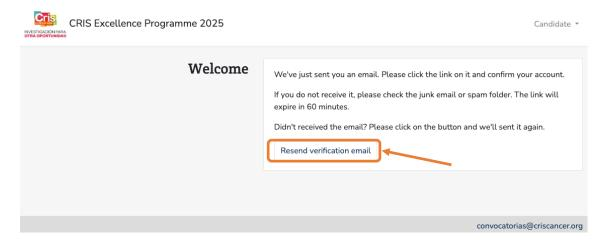


Fill in the gaps and press the Login button.





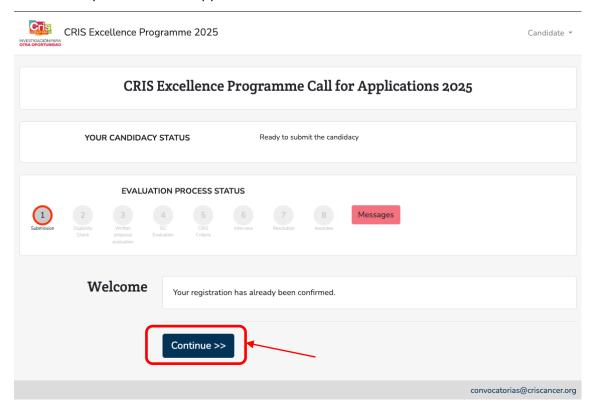
Press the Resend verification email button to receive a new email to be able to continue with the verification process.



In case you have not received the email, please check the spam folder or go to the previous page and click on *Resend verification email* button.



5. Press the *Continue* button to finish the registration process for submitting your candidacy to the call for applications.



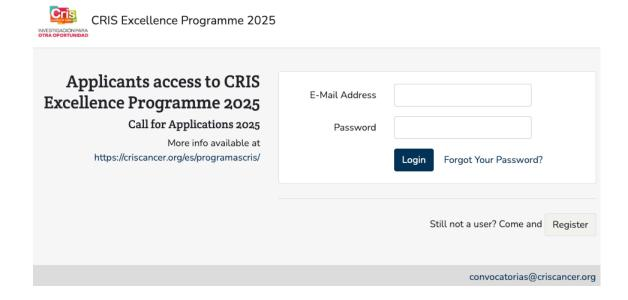


LOGIN

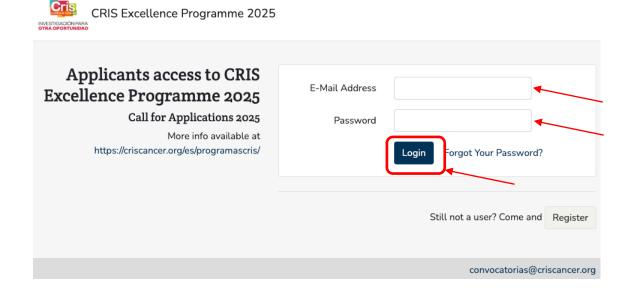
1. Go to:

- https://excellence2025.criscancer.org/login to access to the CRIS Excellence
 Programme Platform
- https://emergingleader2025.criscancer.org/login to access to the CRIS Emerging Leader Programme Platform
- https://translationalphysician2025.criscancer.org/login to access to the CRIS

 Traslational Physician Programme Platform



2. Fill in the gaps and press the *Login* Button.

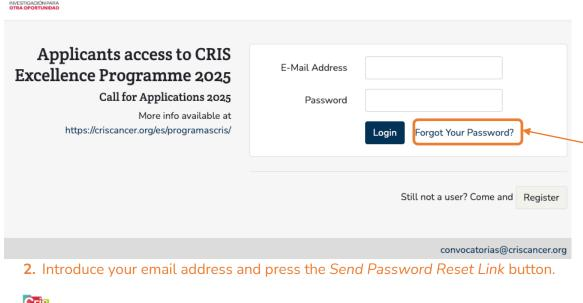


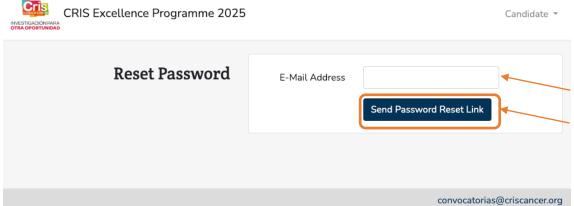


Forgot your password?

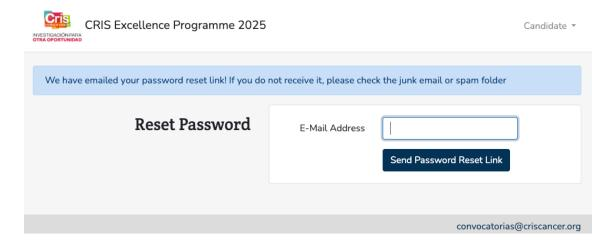
CRIS Excellence Programme 2025

1. In case you have forgotten your password, press "Forgot Your Password?".





You should receive an email from CRIS Cancer Call for Applicants with the subject Reset Password Notification.





In case you have not received the email, please check the spam folder or go to the previous page and click on Resend verification email button.

3. Press the Reset Password button or the link at the bottom of the email.





CRIS Excellence Programme 2025

Hello!

You are receiving this email because we received a password reset request for your account.

Reset Password

This password reset link will expire in 60 minutes.

If you did not request a password reset, no further action is required.

Regards,

CRIS Excellence Programme 2025

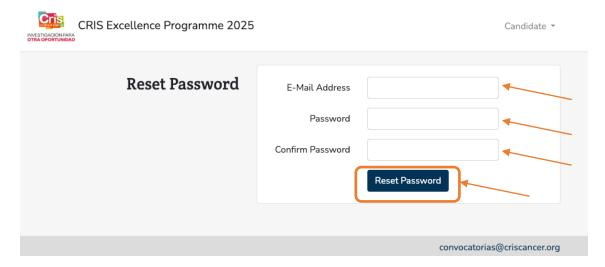
If you're having trouble clicking the "Reset Password" button, copy and paste the URL below into your web browser: https://excellence2025.criscancer.org/password/reset/7f90897bb31f1a1384ec238c6751e4884d463cf18a852c225d4536c2a11c801c?email=tmondejar%2B1%40criscancer.org

© 2025 CRIS Excellence Programme 2025. All rights reserved.



4. Fill in the gaps and press the Reset Password Button.


Take into consideration that the Password must contain at least one lowercase letter, one uppercase letter, one digit and one special character (@\$!%*#?&.;).





LOGOUT

1. Press the down arrow button



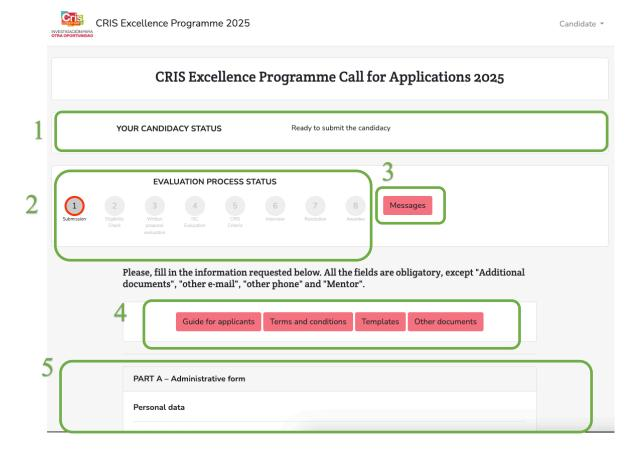
Logout



CRIS RESEARCH PROGRAMMES PLATFORM

Once you have finished the registration process, you can login the platform to:

- 1. Check the status of your candidacy.
- 2. Check the status of your candidacy in the evaluation process.
- 3. Send messages to CRIS Cancer Foundation or read the messages that CRIS Cancer Foundation has sent to you.
- 4. Download documentation from the CRIS Research Programmes Call for Applications 2024.
- 5. Submit your candidacy.



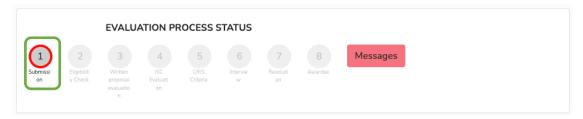


1. Check the status of your candidacy



Here you can read the status of your candidacy along the evaluation process.

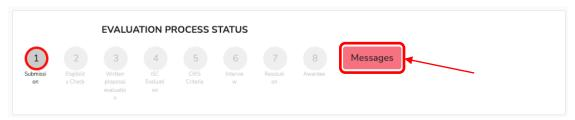
2. Check the status of the evaluation process



The step of the evaluation process of the call at each moment will be colored in a dark grey color, and the letters will be colored in black.

3. Send messages to CRIS Foundation, or read the messages that CRIS Foundation has sent to you

In case you want to send/read a message to/from CRIS Cancer Foundation, press the Messages button

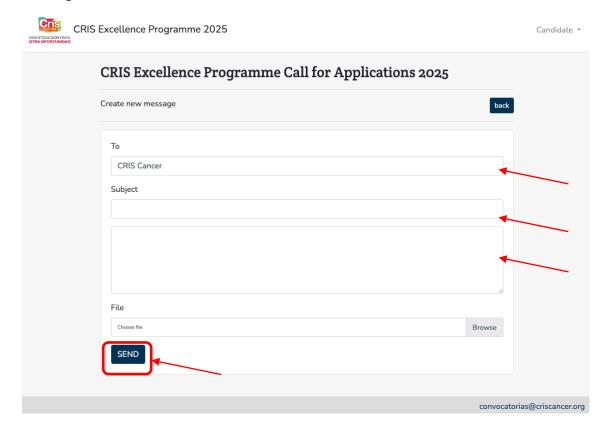


Press the *Create new message* to send a message to CRIS Foundation, related to your candidacy.



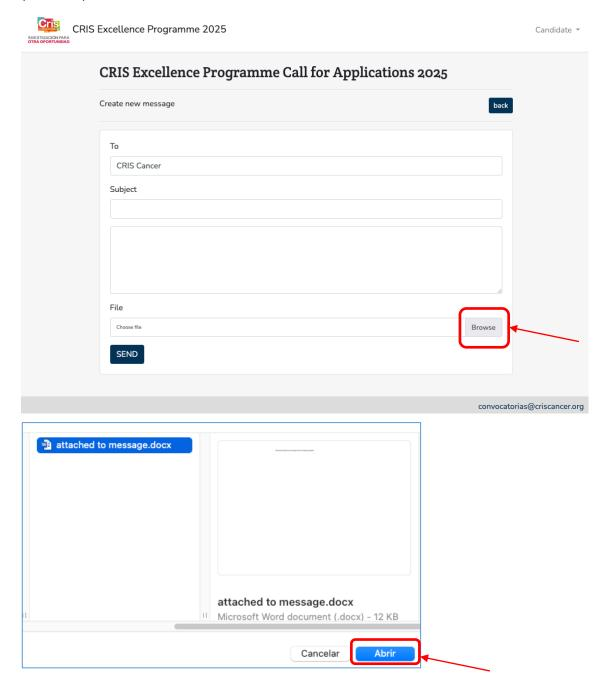


Fill in the subject and the text of the message and press the Send button to send the message to CRIS Foundation



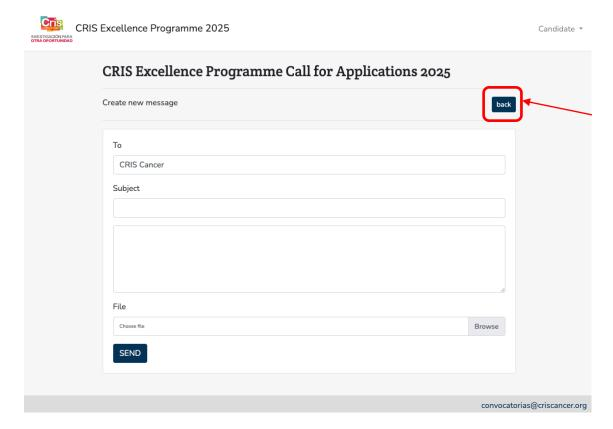


* You can attach a file if needed, pressing the *Browse* button and selecting the file from your computer.






In case you want to go to the previous page, press the Back button.

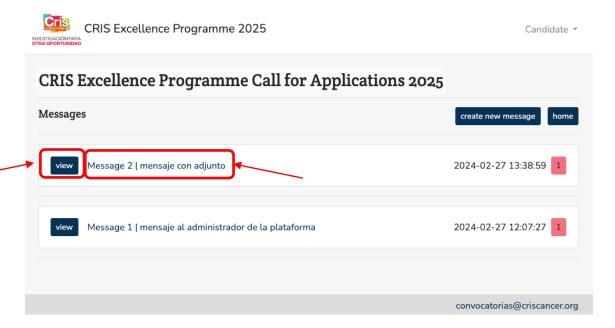




When you have send/received a message, and send/received response message(s), you can check the total number of messages in the chain looking at the red box.

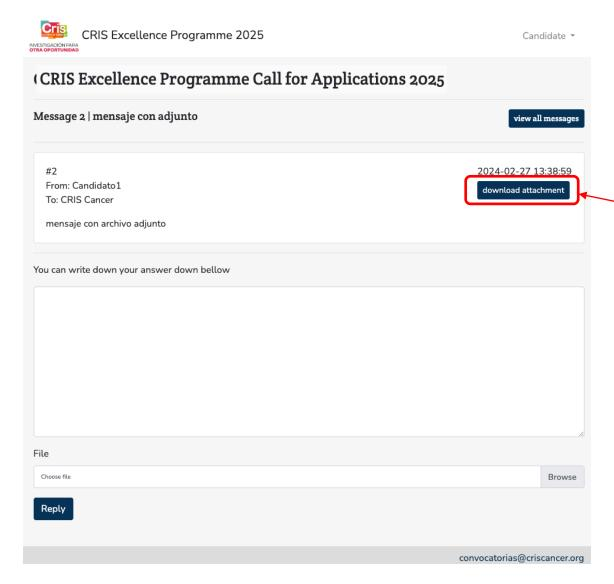


When you have send/received a message, press the View button or the subject of the message to read message and the possible responses.





Press the Download attachment button to download the attached document.





Press the *Home* button to go to the platform homepage.



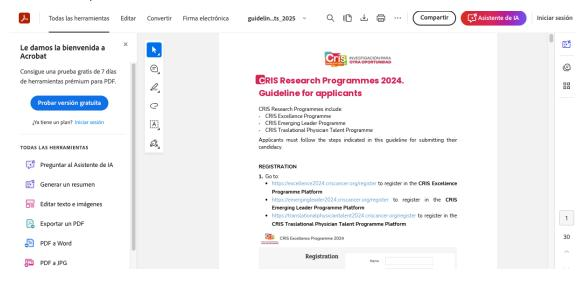


4. Download documentation from the CRIS Research Programme Call for Applications 2024




a. Guide for applicants

Press the *Guide for applicants*' button to download the guideline for the registration at the platform, the submission of the candidacy and all the options of the platform.



b. Terms and conditions

Press the Terms and conditions button to download the information of the Call for Applications.

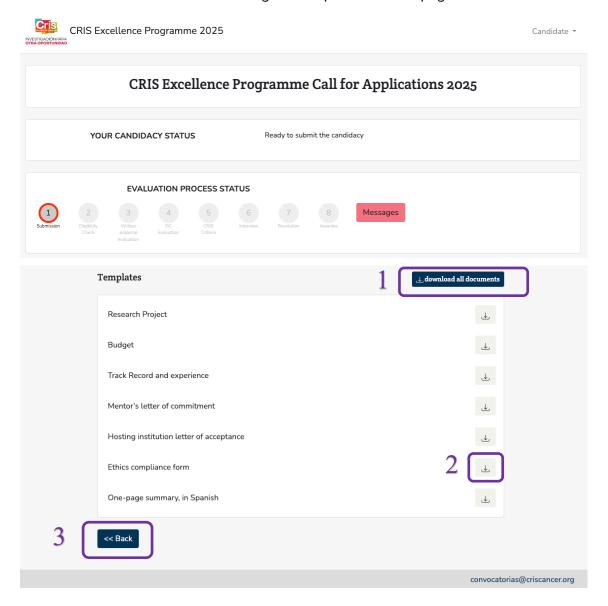




c. Templates

Press the *Templates* button to download the templates needed for the submission of the candidacy to the call.

- **1.** You can download all the templates at the same time, in a ZIP, pressing the download all documents button
- 2. You can download any template individually pressing download icon of the selected document.
- 3. Press the Back button to go to the previous homepage.

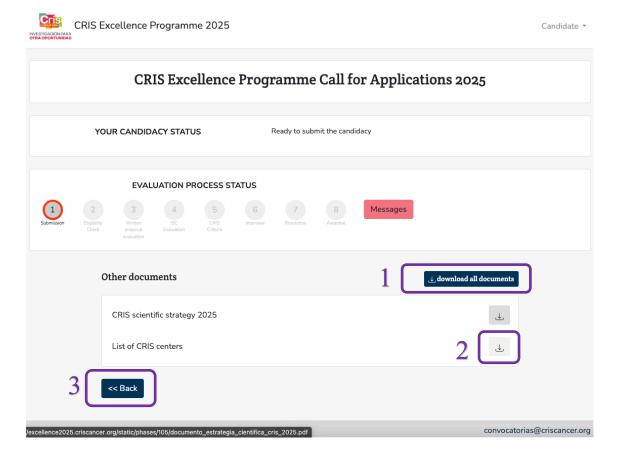


d. Other documents

Press the *Other documents* button to download the files with additional information about the call.



- **1.** You can download all the templates at the same time, in a ZIP, pressing the download all documents button
- 2. You can download any template individually pressing download icon of the selected document.
- 3. Press the Back button to go to the previous homepage



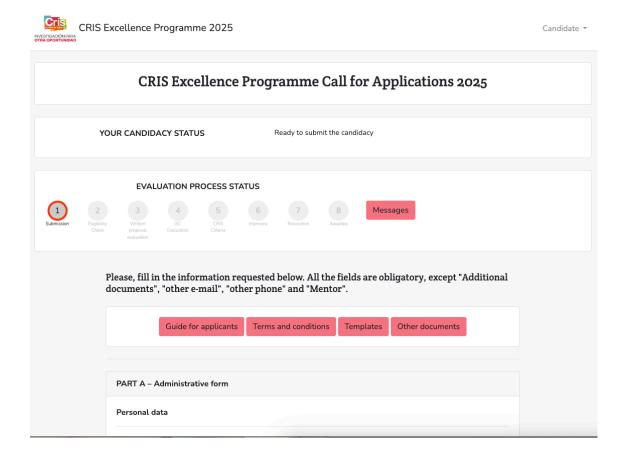
5. Submit your candidacy

Once you have finished the registration process, you can login the platform and start submitting the candidacy.



HOW TO SUBMIT A CANDIDACY FOR THE CALL

Fill in the fields in "Part A – Administrative Form", attach the documents in "Part B - Documentation" to apply for the call for applications and accept the conditions.

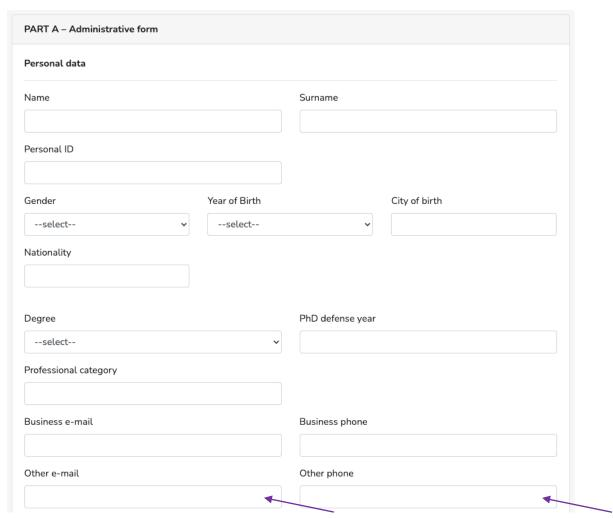




PART A - Administrative form

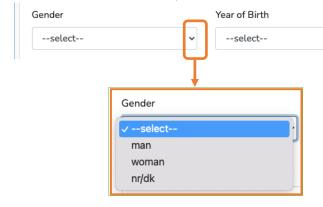
Fill in all the information required (Personal data, Hosting Institution data, Current Institution data, Mentor, Project data) and confirm your commitment to the ethical requirements and legislation.

All the fields are obligatory, except "other e-mail" and "other phone".



Nationality

* Some fields have a drop-down to select the correct option.

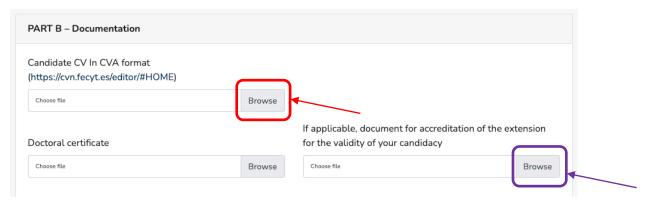


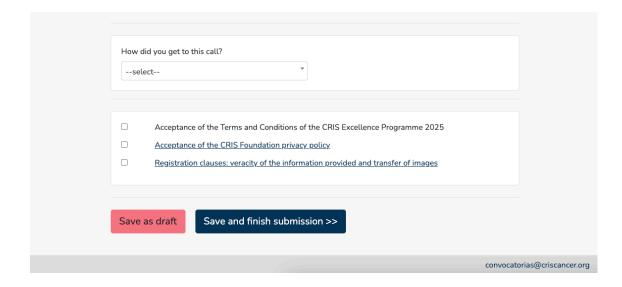


PART B – Documentation

Attach all the information required and confirm your acceptance and commitment of all the items.

* All the fields are obligatory, except "If applicable, document for accreditation of the extension for the validity of your candidacy" and "Additional documents".







Press the Save as a draft button to save the candidacy, while you have no entered all the information and the documents for the candidacy.



Press the Save and finish submission button to save the candidacy, when you have entered all the information and the documents for the candidacy, to finish the submission.

